



516-1W-SN-G93 Smoke Fluted Glass 6-1/2"w X 10-1/2"ht X 8" ext







516-1W-PC-G92 Clear Fluted Glass 6-1/2"w X 10-1/2"ht X 8" ext



516-1W-SN-G96 Mercury Fluted Glass 6-1/2"w x 10-1/2" ht x 8"ext



516-1W-PC-G122 Clear Glass 8"w X 13""ht X 9" ext



516-1W-OB-G82 Clear Fluted Glass 6"w X 12""ht X 7"



516-1W-OB-G125 Clear Crackled Glass 8"w X 13""ht X 9" ext







516-2W-OB-G105 Clear Crackled Glass -6" dia 16"w x 11" ht x 7-1/2" ext



516-2W-OB-G104 Clear Seedy Glass-6"dia 16" w x 11"ht x 7-1/2"ext



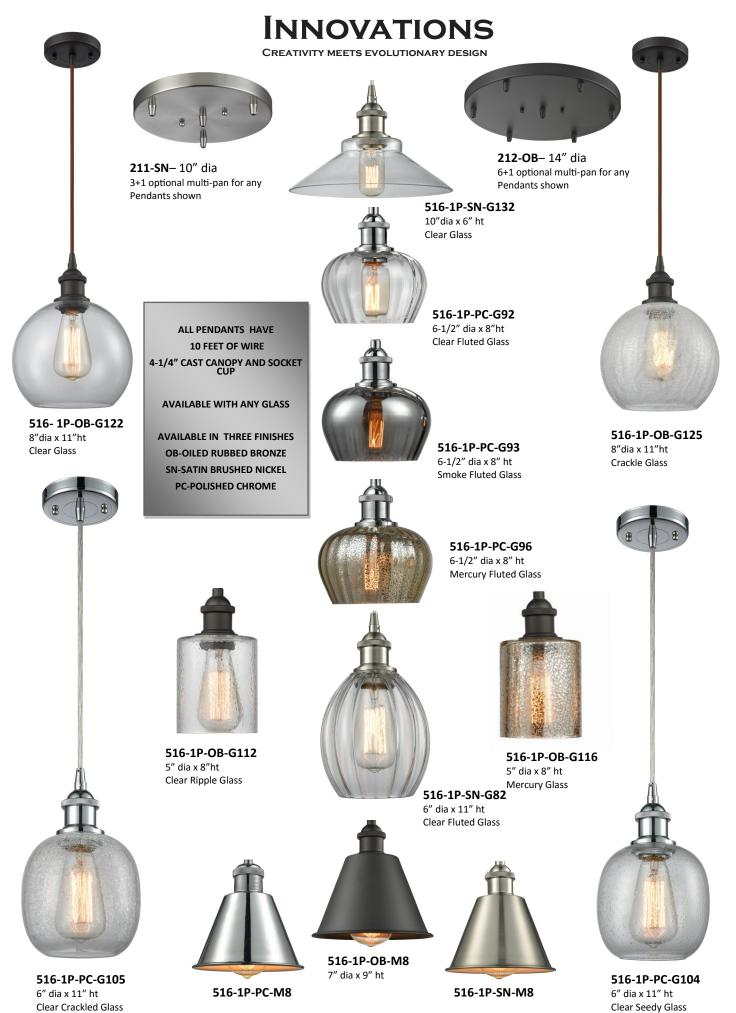
516-2W-SN-G132 Clear Glass-10" dia 22" w x 8"ht x 11" ext



WE USE THE HIGHEST GRADE MATERIAL IN OUR MANUFACTURING PROCESS

- HEAVY METAL CAST BACKPLATE
- NEW CAST WHITE METAL ONE PIECE SOCKET CUP WITH AND CAST RING
- PORCELAIN SOCKETS WITH 100 WATT CUL RATING

516-3W-OB-G116 Mercury Glass-5"dia 16"w x 9"ht x 6-1/2"ext



BULBS NOT INCLUDED- 100 WATT RATED



516-1C-OB-G122 8" dia x 12" ht Clear Glass



516-1C-SN-G132 10" dia x 8" ht Clear Glass

ALL FLUSH MOUNTS HAVE 4-1/4" CAST CANOPY AND SOCKET CUP

AVAILABLE WITH ANY GLASS

AVAILABLE IN THREE FINISHES OB-OILED RUBBED BRONZE SN-SATIN BRUSHED NICKEL PC-POLISHED CHROME

516-1C-PC-G105 6" dia x 11-1/2" ht **Clear Crackled Glass**





7" dia x 9-1/2" ht

516-1C-OB-M8

516-1C-PC-M8


516-1C-OB-G125 8" dia x 12" ht **Clear Crackled Glass**



516-1C-SN-G82 6" dia x 11-1/2" ht **Clear Fluted Glass**



516-1C-PC-G104 6" dia x 11-1/2" ht **Clear Seedy Glass**



CREATIVITY MEETS EVOLUTIONARY DESIGN



563-2W-BN 8"w x 4-1/2" ht x 4" ext Steel stamped Diamond plate look



563-1W-BN 4-1/4" w x 7' ht x 4" ext Steel stamped Diamond plate look







563-2W-OB 8"w x 4-1/2" ht x 4" ext Steel stamped Diamond plate look

561-1P-OB 10 FEET WIRE 4-1/4" cast canopy Steel stamped socket

563-1W-OB 4-1/4" w x 7' ht x 4" ext Steel stamped Diamond plate look





466-1W-SN-CL 4-1/4"w x 12" ht x 7-1/2" ext



SATIN NICKEL FINISH HEAVY STEEL BACK WITH ONE PIECE SPUN SOCKET CLEAR GLASS IS STANDARD CRACKLE GLASS AVAILABLE ON REQUEST





466-1P-SN-CL 4-1/2" dia x 9-1/2" ht 10 feet wire





466-4W-SN-CL 37-1/2"w x 12"ht x 7-1/2"ext



466-1P-OB-CK 4-1/2" dia x 9-1/2" ht 10 feet wire



CREATIVITY MEETS EVOLUTIONARY DESIGN

OILED RUBBED BRONZE FINISH HEAVY STEEL BACK WITH ONE PIECE SPUN SOCKET CRACKLE CLEAR GLASS IS STANDARD CLEAR GLASS AVAILABLE ON REQUEST



466-1W-OB-CK 4-1/4"w x 12" ht x 7-1/2" ext



466-2W-OB-CK 15"w x 12" ht x 7-1/2" ext



466-3W-OB-CK 26-1/2"w x 12"ht x 7-1/2"ext



466-4W-OB-CK 37-1/2"w x 12"ht x 7-1/2"ext



515-1W-SN-CL 5-1/4"w x 10-3/4"ht x 9"ext



HR-214-*any finish

2-1/4" standard holder adaptable to our engraved cup series. Fits all standard fan glass ALL PRODUCTS SHOWN ARE AVAILABLE IN:

OB-OILED RUBBED BRONZE

SN-SATIN BRUSHED NICKEL

CL-CLEAR ANGLE CUT GLASS



515-2W-SN-CL 15"w x 12"ht x 9"ext



515-3W-SN-CL 25"w x 12"ht x 9"ext

WE USE THE HIGHEST GRADE MATERIAL IN OUR MANUFACTURING PROCESS

- HEAVY METAL CAST BACKPLATE
- CAST WHITE METAL ONE PIECE SOCKET CUP WITH ENGRAVING AND CAST RING
- CAST SOLID BRASS TWO PIECE OPERATIONAL SWIVELS WITH INTERNAL TEETH
- PORCELAIN SOCKETS WITH 100 WATT CUL RATING



515-2W-OB-AM 15"w x 12"ht x 9" ext



515-3W-OB-AM 25"w x 12"ht x 9"ext



515-1W-OB-AM 5-1/4"w x 10-3/4"ht x 9"ext

.

CREATIVITY MEETS EVOLUTIONARY DESIGN



515-2W-OB-M12 15"w x 12"ht x 9"ext



515-1W-OB-M12 5-1/4"w x 10-3/4"ht x 9"ext



515-3W-OB-M12 25"w x 12"ht x 9"ext

- WE USE THE HIGHEST GRADE MATERIAL IN OUR MANUFACTURING PROCESS
- HEAVY METAL CAST BACKPLATE
- CAST WHITE METAL ONE PIECE SOCKET CUP WITH ENGRAVING AND CAST RING
- CAST <u>SOLID BRASS</u> TWO PIECE OPERATIONAL SWIVELS WITH INTERNAL TEETH
- PORCELAIN SOCKETS WITH 100 WATT CUL RATING

ALL PRODUCTS SHOWN ARE AVAILABLE IN:

OB-OILED RUBBED BRONZE

SN-SATIN BRUSHED NICKEL





515-2W-SN-M12 15"w x 12"ht x 9"ext



515-3W-SN-M12 25″w x 12″ht x 9″ext



^{*}If any bulbs are defective within two years, we will send a replacement LED disc that is easily replaceable. 12 There will be a form for the consumer to simply mail in directly to us.

514L-1W-SN 5" w x 20" Ht x 6" Ext





514L-1W-OB



SN-SATIN BRUSHED NICKEL

OB-OILED RUBBED BRONZE

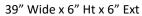
ALL PRODUCTS SHOWN ARE AVAILABLE IN:




2-100 watt rated


ADA

BULBS NOT INCLUDED RECOMMEND USING T-10 13" BULB





514-L-2W-OB



514L-2W-SN

INNOVATIONS CREATIVITY MEETS EVOLUTIONARY DESIGN

CREATIVITY MEETS EVOLUTIONARY DESIGN





201C-OB-M11 10" dia x 11" ht -10 feet fabric cord

214-OB-M11 48" long x 10" w x 10" ht 6" cast canopy 30 degree ceiling swivels. Also comes with a pair of 2-12" and 1-6" stems. Additional stems are available

CREATIVITY MEETS EVOLUTIONARY DESIGN



203-OB-G172 Clear Glass 7"Dia x 11" Ht x 9" Ext



203-PC-G173 Smoke Glass

NEW GLASS ADDITIONS ARE AVAILABLE WITH ALL OF OUR MAIN CATALOG HARDWARE OPTIONS IN ALL SEVEN FINISHES LISTED BELOW



203-SN-G171 Matte Opal Cased Glass





203-SN-G142 Clear Fluted Glass

203-PC-146 Mercury Fluted Glass 6" Dia x 12" Ht x 9" Ext



203-OB-G165 Clear Crackle Glass 6-1/2" Dia x 14" Ht x 9" Ext

WE USE THE HIGHEST GRADE MATERIAL IN OUR MANUFACTURING PROCESS

HEAVY METAL CAST BACKPLATE

203-BBB-M9

- CAST WHITE METAL ONE PIECE SOCKET CUP WITH ENGRAVING AND CAST RING
- CAST <u>SOLID BRASS</u> TWO PIECE OPERATIONAL SWIVEL WITH INTERNAL TEETH
- PORCELAIN SOCKETS WITH 100 WATT CUL RATING



203-PC-M9 5" Dia x 11" Ht x 7" ext

AC-ANTIQUE COPPER BB-BRUSHED BRASS BBB-BRUSHED BRASS/BLACK OB-OILED RUBBED BRONZE PN-POLISHED NICKEL SN- SATIN NICKEL PC-POLISHED CHROME



AC-ANTIQUE COPPER BB-BRUSHED BRASS BBB-BRUSHED BRASS/BLACK OB-OILED RUBBED BRONZE PN-POLISHED NICKEL SN- SATIN NICKEL PC-POLISHED CHROME

CREATIVITY MEETS EVOLUTIONARY DESIGN















562-3C-BBB



562-3C-OB

562-3C-PC

10" Dia x 5-1/2" Ht (without bulb)

562-3C-SN

562-3C-BB









517-1C-OB













517-1C-PC



517-1C-PN 4-1/4" Dia x 5-1/2" Ht



MOUNTING KIT TO CONVERT OUR 213 OR 214 TO A WALL LIGHT

WK-213214-PN SHOWN ON OUR 213



WK-213214-OB SHOWN ON OUR 214

AC-ANTIQUE COPPER BB-BRUSHED BRASS BBB-BRUSHED BRASS/BLACK OB-OILED RUBBED BRONZE PN-POLISHED NICKEL SN- SATIN NICKEL PC-POLISHED CHROME

CREATIVITY MEETS EVOLUTIONARY DESIGN



221-PC 19"tall x 4-3/4"w x 6" ext

217-PC 4-1/4"w x 12-1/2" ht x 6" ext

220-PC 4-3/4" w x 11-1/4" ht x 6" ext

BULBS NOT INCLUDED- 100 WATT RATED

CREATIVITY MEETS EVOLUTIONARY DESIGN



BULBS NOT INCLUDED- 100 WATT RATED

INNOVATIONS LIGHTING -3199 ALBANY POST ROAD- SUITE 148-BUCHANAN, NY 10511 914-734-8076

SALES@INNOVATIONSLIGHTING.COM

WWW.INNOVATIONSLIGHTING.COM